

Dear Parents:

Physical activity is an important part of your child's life; it has a tremendous impact on physical, intellectual and emotional development. As adults, we have a responsibility to be role models for our children, sharing with them the pleasures and benefits of a physically active lifestyle. Developing a love of sports and a habit of regular physical activity as a child can be the foundation for a long, healthy life.

Good nutrition also is important for your child. As with physical activity, you are a role model. When you choose and prepare healthful foods, your child also will be more likely to follow your example. The first step toward helping your child eat a healthier diet is making a variety of nutritious foods readily available at home. That way your child can choose what he or she likes.

Make family meals a priority beginning with breakfast. Breakfast is important because it provides a major part of a child's daily energy supply. Children who eat breakfast are better nourished and are more likely to meet their daily need for certain essential vitamins and minerals than breakfast skippers. Parents should keep an assortment of convenient, nutritious breakfast choices available and within easy reach of their children. The best choices are highcarbohydrate, low-fat foods like cereal or cereal bars, low-fat milk and fruit.

Getting involved in your child's diet and fitness routine will show your support and help foster a great relationship.

This informative booklet was developed in partnership with the President's Council on Physical Fitness and Sports and Kellogg Company. If you would like more information about exercise for children or fitness testing, please ask your child's teacher. You may also write to the President's Council on Physical Fitness and Sports for additional information.

Best Wishes,

Maureen L. Storey, Ph.D. Director, Nutrition Marketing Sandra Perlmutter President's Council on Physical Fitness and Sports

How To Use This Booklet


The challenge for parents is to find ways to encourage their children to be physically active. This booklet contains some ideas for activities that you and your children can do together.

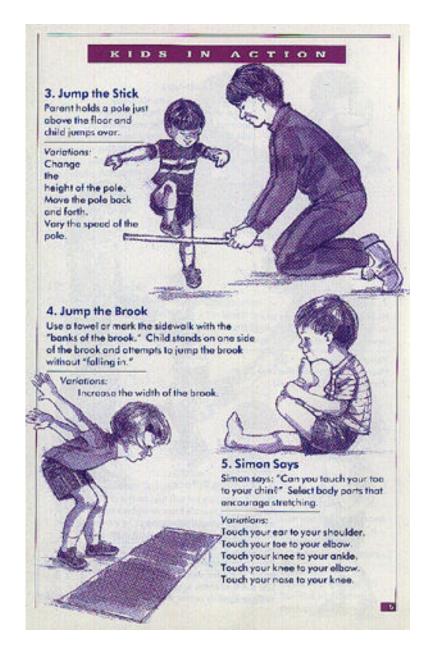
Initially some activities may be more difficult than others. With practice most activities will become easier. Activity variations are suggested to accommodate children's different abilities.

The following Physical Activity Pyramid shows how each of us can fit activity into our daily lives for health and fun!



Copyright ©1995 Park Nicollet Medical Foundation Reprinted with permission





KIDS IN ACTION

6. Wall Push-ups

Stand about arms distance away from a wall with your legs together. Place your hands on the wall just a little wider than your shoulders. Lean forward and fouch your nose to the wall and push back to your starting position. Be sure to keep your body in a straight line and your heels on the floor. How many can you do?

7. Jumping Beans

Hold the child's hands in yours. Child starts bouncing, then jumping up and down. Stop, rest and start again.

Variations: Hop on one foot and then the other. Vary the speed (fast, slow)

8. Beanbag Balance

Place a beanbag (or soft tay) on the child's head. Ask the child to walk from one place to another without dropping the beanbag. To make it easier, have the child hold the beanbag in place.

Variations:

Place the beanbag on other body parts (e.g., back of hand, shoulder, elbow). Use a different toy or more than one tay. Walk around or under things.

KIDS IN ACTION

9. Row, Row, Row Your Boat

Parent sits with legs opart, child sits apposite with legs in the middle. Grosp the child's hands. Child leans back as if "rowing a boat", then pulls to uprights it. Repeat. Sing "Row, row, row your boat."

10. Wheelbarrow

Child lays face down on the floor. Parent grasps child's ankles and lifts upward. Ask the child to push up with arms until arms are straight. With head up, walk the hands forward. Child's body should not sag.

11. Toe-Walking

Walk around on your toes.

Variations: Carry an object. Swing your arms.

12. Statues

Can you balance on one foot for the count of "4 alligators"# (One alligator, two alligators...)

Variations: Count more alligators. Balance in different

postures (i.e., statuas).

13. One-Foot Balance Game

Place 5 small objects on an unbreakable disk near another container. Child stands on one fact in front of the dish and container. Ask the child to move the objects one at a time from the dish to the container without losing balance.

Variations:

Vary the distance between the dish and container.

Time the game.

14. Inch Worm

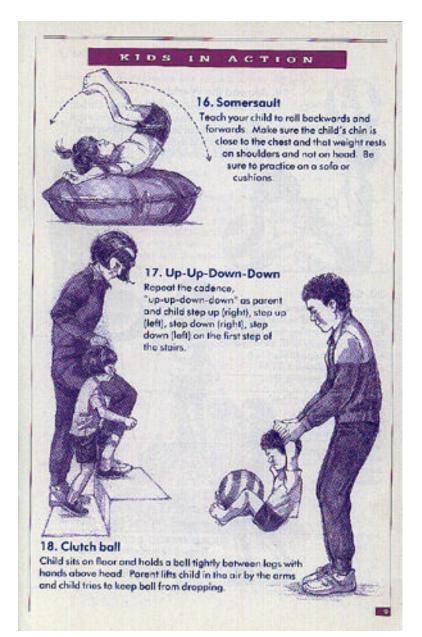
ACTION

Child bends over, placing both hands on the floor. The feet are kept stationary while the hands walk forward as far as possible. Then the hands remain stationary while the feet walk forward as close to the hands as possible. Repeat the cycle.

15. Egg Roll

.

Sit on the floor with the legs drawn up to the body and the knees spread outward. Holding the feet with the hands, roll over to the right, across the back to left, and return to the sitting position. Keep the hands around the feet throughout.



BIDS IN ACTION 19. Around the World Child sits on the floor with lags crossed. Lift ball high over head. Reach forward to place ball as far in front as possible. Reach as far to the right and to the left without lifting bady from the floor.

20. Catch

Parent and child stand 2-3 yards apart Bounce ball so that each can catch without leaving their place. If child has difficulty with catching a ball, use a balloon (mylar) – it travels much slower.

Variations: Clop your hands befare catching (or spin around). Throw and catch without a bounce. Two bounces rather than one.

10

21. Throw

Can you fly a paper airplane? Child practices throwing paper airplane.

Variations:

Throw ball made of newspaper or old pantyhose. Throw objects upstairs (How for up the stairs can you throw ball?)

A Note to Par ents

Balancing the foods you eat with physical activity will help you and your child maintain or improve your weight. Teaching a child how to eat a balanced diet now will help them for the rest of their life.


The Dietary Guidelines for Americans suggest choosing a varied diet

- with plenty of grain products, vegetables, and fruits
- low in fat, saturated fat, and cholesterol
- moderate in sugars
- moderate in salt and sodium

The following USDA Food Guide Pyramid guidelines can help you serve balanced meals to your whole family. The Pyramid is an outline of what to eat each day. It's not a rigid prescription but a general guide that lets you and your child choose a healthful diet. The Pyramid calls for eating a variety of foods to get the nutrients needed and at the same time the right amount of calories to maintain a healthy weight.

The Food Guide Pyramid

A Guide to Daily Food Choices





President's Council on Physical Fitness and Sports 200 Independence Ave., SW, Rm. 738-H Washington, D.C. 20201-0004



Get A Taste For The Healthy Life.[™]



TM ® Kellogg Company © 1992,1996 Kellogg Company 626-41114